

5931 Campus Circle Drive West Irving, Texas 75063 Phone: (972) 751-9400 Email: pack.east@packexposervices.com EXPOSITION Www.packexpoeast.com



March 21-23, 2022 **Pennsylvania Convention Center** 

#### Specialty Showcases

**Discount Deadline:** February 7, 2022 (excludes labor)

		Philadelphia, PA	Philadelphia, PA USA		(exclu	(excludes labor)	
		Description	Quantity	Advance Price	Standard Price	Total	
1	Showcases	<b>FULL VISION Showcase</b> - includes (1)8" and (1)10" glass shelves with adjustable brackets, and 26" high front glass display section					
•		4' Length	>	\$538.50	\$769.30	=	
		5' Length	>	\$538.50	\$769.30	=	
		6' Length	>	\$538.50	\$769.30	=	
		<b>HALF VISION Showcase</b> - includes (1)10" glass shelf with adjustable brackets, 18" high front glass display section					
		4' Length	X	\$538.50	\$769.30	=	
		5' Length	X	\$538.50	\$769.30	=	
		6' Length	×	\$538.50	\$769.30	=	
		QUARTER VISION Showcase - with 12" high front glass display section					
		4' Length	X	\$538.50	\$769.30	=	
		5' Length	×	\$538.50	\$769.30	=	
		6' Length	×	\$538.50	\$769.30	=	
		CORNER VISION Showcase - rear access, glass shelves					
		Full Vision	×	\$576.95	\$824.25	=	
		Half Vision	×	\$576.95	\$824.25	=	
		Quarter Vision	×	\$576.95	\$824.25	=	
		<b>WALL Showcase</b> - 48"L x 20"D x 66"H, with a 60" high sliding glass door	(4)12" glass sl	nelves, adjusta	ble brackets, li	ghts, locks and	
		Solid	X	\$615.40	\$879.15	=	
		See-Thru	X	\$615.40	\$879.15	=	
		TOWER Showcases - 20"L x 20"D x 80"H, with three (3) glass shelves, lights, and locks					
		20" x 20" Square	×	\$615.40	\$879.15	=	

#### A \$100 DELIVERY FEE WILL BE ADDED PER SHOWCASE

- Unless specified above, all showcases are 20"D x 38"H and have lights, locks, sliding mirror doors, grey exterior, and off-white interior aluminum frames. Showcases are available with black bases by request.
- A \$100.00 charge per showcase for orders after 3/2/22 and any changes made at show site.
- All keys must be left with showcase or a \$10 charge will be assessed.
- Electrical outlets and electrical labor for showcase lights are NOT included. See our Electrical Service forms to order electrical.
- PES is not responsible for any damage or theft to any items left or stored in locked or unlocked showcases.

**Cancellation Policy:** Cancellations received after 3/2/22 will be billed 100%.

ADDITIONAL INFORMATION	CALCULATING YOUR TOTAL			
Can't find it? Please call your Customer Account Manager	Subtotal Add 8% Rental Tax			
(CAM) with any questions, needs or special requests.				
	\$100 Delivery Fee per Showcase			
	TOTAL			
Exhibiting Company:	Booth Number:			
Print Name:	Date:	1/2		

Authorizer's Signature:



5931 Campus Circle Drive West Irving, Texas 75063 Phone: (972) 751-9400 Email: pack.east@packexposervices.com EXPOSITION Www.packexpoeast.com




March 21-23, 2022 **Pennsylvania Convention Center** Philadelphia, PA USA

### Specialty Showcases

**Discount Deadline:** February 7, 2022 (excludes labor)

#### **Full Vision Case**


Available in 4 ft., 5ft, and 6ft. lengths. Includes 1-8" and 1-10" glass shelf with adjustable brackets with a 26" high front glass display section.



#### Quarter Vision Case:

Available in 4 ft., 5ft., and 6ft.


lengths, and has a 12" high front glass display section.



# Half Vision Case:

Available in 4 ft., 5ft., and 6ft. lengths. Includes 1-10" glass shelf with adjustable

brackets, with 18" high front glass display section.



## **Corner Vision**

Case: Available in full, half, and quarter sizes. Includes rear access, and glass shelves as seen in the other vision cases. Cases on sides not included.



#### Wall Case:

Available in solid and see-thru (pictured). Dimensions are 48"LX20"DX66"H. Includes 4-12" glass shelves, adjustable brackets, lights, locks, and 60"high sliding glass.



#### Tower Case:

Available in a 20X20 square only. The dimensions are 20"LX20"DX80"H.

Includes 3 glass shelves, lights, and locks.

